

## how I USE this program...

I developed this program because I noticed many of my students were still trying to sound out their sight words. I wanted a systematic way to make sure my students were able to read their sight words <u>fluently</u>. During guided reading, students practice reading their list with their whisper phone while they are waiting for their turn with me.

I broke each Fry 100 into 5 lists of 20 words. I copy each level of Fry words on a different color of paper to make it easier on myself and the kids can easily see their progress.

I consider my  $1^{st}$  graders fluent if they can read a list in under 20 seconds. You may want to adjust your time goal based on the age or ability of your students.

when a student meets their fluency goal on a list, I award them a sticker for their star. once their star has all five stickers, the class applauds them and the star is sent home with the included certificate. I color code the certificates as well. They then graduate to a new star in the next color and start working on the next Fry 100.





List 1	List 2	List 3	List 4	List 5
1. the 2. of 3. and 4. a 5. to 6. in 7. is	1. at 2. be 3. this 4. have 5. from 6. or	1. there 2. use 3. an 4. each 5. which 6. she	1. some 2. her 3. would 4. make 5. like 6. him	1. my 2. than 3. first 4. water 5. been 6. called
7.15 8.you 9.that 10. it 11. he 12.was 13.for 14.on	7. one 8. had 9. by 10. words 11. but 12. not 13. what 14. all	7.do 8.how 9.their 10.if 11. will 12.up 13.other 14.about	7. into 8. time 9. has 10. look 11. two 12. more 13. write 14. go	7. who 8. am 9. its 10. now 11. find 12. long 13. down 14. day
15. are 16. as 17. with 18. his 19. they 20. I	15. were 16. we 17. when 18. your 19. can 20. said	15. out 16. many 17. then 18. them 19. these 20. so	15. see 16. number 17. no 18. way 19. could 20.people	14. duy 15. did 16. get 17. come 18. made 19. may 20. part

_	List 1	_	List 2	_	List 3	_	List 4	 List 5	
	1. over		1. name		1. boy		1. such	1. change	
	2. new		2.good		2.follow		2. because	2. off	d 100
	3. sound		3.sentence		3.came		3. turn	3. play	st 2 <sup>n</sup>
	4. take		4. man		4. want		4. here	4. spell	ry Li
	5. only		5. think		5. show		5. why	5. air	Ē
	6. little		6. say		6. also		6. ask	6. away	
	7. work		7. great		7. around		7. went	7. animal	
	8. know		8. where		8. form		8. men	8. house	
	9. place		9. help		9. three		9. read	9. point	
	10. years		10.through		10. small		10. need	10. page	
	11. live		11. much		11. set		11. land	11. letter	
	12. me		12. before		12. put		12. different	12. mother	
	13. back		13. line		13. end		13. home	13. answer	
	14. give		14. right		14. does		14. us	14. found	
	15. most		15. too		15.another		15. move	15. study	
	16. very		16. means		16. well		16. try	16. still	
	17. after		17. old		17. large		17. kind	17. learn	\$ 201
	18. things		18. any		18. must		18. hand	18. should	Bate
	19. our		19. same		19. big		19. picture	19. America	nifer
	20. just		20. tell		20. even		20. again	20. world	© Jennifer

List 1	List 2	List 3	List 4	List 5
1. high	1. light	1. life	1. sea	1. watch මූ
2. every	2. thought	2. always	2. began	2. far 🔤
3. near	3. head	3. those	3. grow	3. Indian
4. add	4. under	4. both	4. took	4. real
5. food	5. story	5. paper	5. river	5. almost
6. between	6. saw	6. together	6. four	6. let
7. own	7. left	7. got	7. carry	7. above
8. below	8. don't	8. group	8. state	8. girl
9. country	9. few	9. often	9. once	9. sometimes
10. plant	10. while	10. run	10. book	10. mountains
11. last	11. along	11. important	11. hear	11. cut
12. school	12. might	12. until	12. stop	12. young
13. father	13. close	13. children	13. without	13. talk
14. keep	14. something	14. side	14. second	14. soon
15. tree	15. seem	15. feet	15. late	15. list
16. never	16. next	16. car	16. miss	16. song
17. start	17. hard	17. mile	17. idea	17. being
18. city	18. open	18. night	18. enough	18. leave
19. earth	19. example	19. walk	19. eat	19. family
20. eyes	20. begin	20. white	20. face	17. being 18. leave 19. family 20. it's


List 1	List 2	List 3	List 4	List 5
1. body	1. usually	1. hours	1. five	1. cold වූ
2. music	2. didn't	2. black	2. step	2. cried 🗄
3. color	3. friends	3. products	3. morning	3. plan
4. stand	4. easy	4. happened	4. passed	4. notice
5. sun	5. heard	5. whole	5. vowel	5. south
6. questions	6. order	6. measure	6. true	6. sing
7. fish	7. red	7. remember	7. hundred	7. war
8. area	8. door	8. early	8. against	8. ground
9. mark	9. sure	9. waves	9. pattern	9. fall
10. dog	10. become	10. reached	10. numeral	10. king
11. horse	11. top	11. listen	11. table	11. town
12. birds	12. ship	12. wind	12. north	12. I'll
13. problem	13. across	13. rock	13. slowly	13. unit
14. complete	14. today	14. space	14. money	14. figure
15. room	15. during	15. covered	15. map	15. certain
16. knew	16. short	16. fast	16. farm	16. field
17. since	17. better	17. several	17. pulled	17. travel
18. ever	18. best	18. hold	18. draw	18. wood
19. piece	19. however	19. himself	19. voice	19. fire
20. told	20. low	20. toward	20. seen	19. fire 20. upon

List 1	List 2	List 3	List 4	List 5
1. done	1. front	1. stay	1. warm	1. object
2. English	2. feel	2. green	2. common	2. am
3. road	3. fact	3. known	3. bring	3. rule
4. half	4. inches	4. island	4. explain	4. among
5. ten	5. street	5. week	5. dry	5. noun
6. fly	6. decided	6. less	6. though	6. power
7. gave	7. contain	7. machine	7. language	7. cannot
8. box	8. course	8. base	8. shape	8. able
9. finally	9. surface	9. ago	9. deep	9. six
10. wait	10. produce	10. stood	10. thousands	10. size
11. correct	11. building	11. plane	11. yes	11. dark
12. oh	12. ocean	12. system	12. clear	12. ball
13. quickly	13. class	13. behind	13. equation	13. material
14. person	14. note	14. ran	14. yet	14. special
15. became	15. nothing	15. round	15. government	15. heavy
16. shown	16. rest	16. boat	16. filled	16. fine
17. minutes	17. carefully	17. game	17. heat	17. pair
18. strong	18. scientists	18. force	18. full	18. circle
19. verb	19. inside	19. brought	19. hot	19. include
20. stars	20. wheels	20. understand	20. check	20. built

Fry List 5<sup>th</sup> 100

© Jennifer Bates 2011

List 1	List 2	List 3	List 4	List 5
<ol> <li>can't</li> <li>matter</li> <li>square</li> <li>syllables</li> <li>perhaps</li> <li>bill</li> </ol>	<ol> <li>region</li> <li>return</li> <li>believe</li> <li>dance</li> <li>members</li> <li>picked</li> </ol>	<ol> <li>1. window</li> <li>2. difference</li> <li>3. distance</li> <li>4. heart</li> <li>5. sit</li> <li>6. sum</li> </ol>	<ol> <li>arms</li> <li>brother</li> <li>race</li> <li>present</li> <li>beautiful</li> <li>store</li> <li>ich</li> </ol>	1. west 2. lay 3. weather 4. root 5. instruments 6. meet 7. thind
7. felt	7. simple	7. summer	7. job	7. third
8. suddenly	8. cells	8. wall	8. edge	8. months
9. test	9. paint	9. forest	9. past	9. paragraph
10. direction	10. mind	10. probably	10. sign	10. raised
11. center	11. love	11. legs	11. record	11. represent
12. farmers	12. cause	12. sat	12. finished	12. soft
13. ready	13. rain	13. main	13. discovered	13. whether
14. anything	14. exercise	14. winter	14. wild	14. clothes
15. divided	15. eggs	15. wide	15. happy	15. flowers
16. general	16. train	16. written	16. beside	16. shall
17. energy	17. blue	17. length	17. gone	17. teacher
18. subject	18. wish	18. reason	18. sky	18. held
19. Europe	19. drop	19. kept	19. glass	19. describe
20. moon	20. developed	20. interest	20. million	20. drive



## Read for SPEED

ENI

Lose

turn

Go

back

one

Go

back

Move

aheac

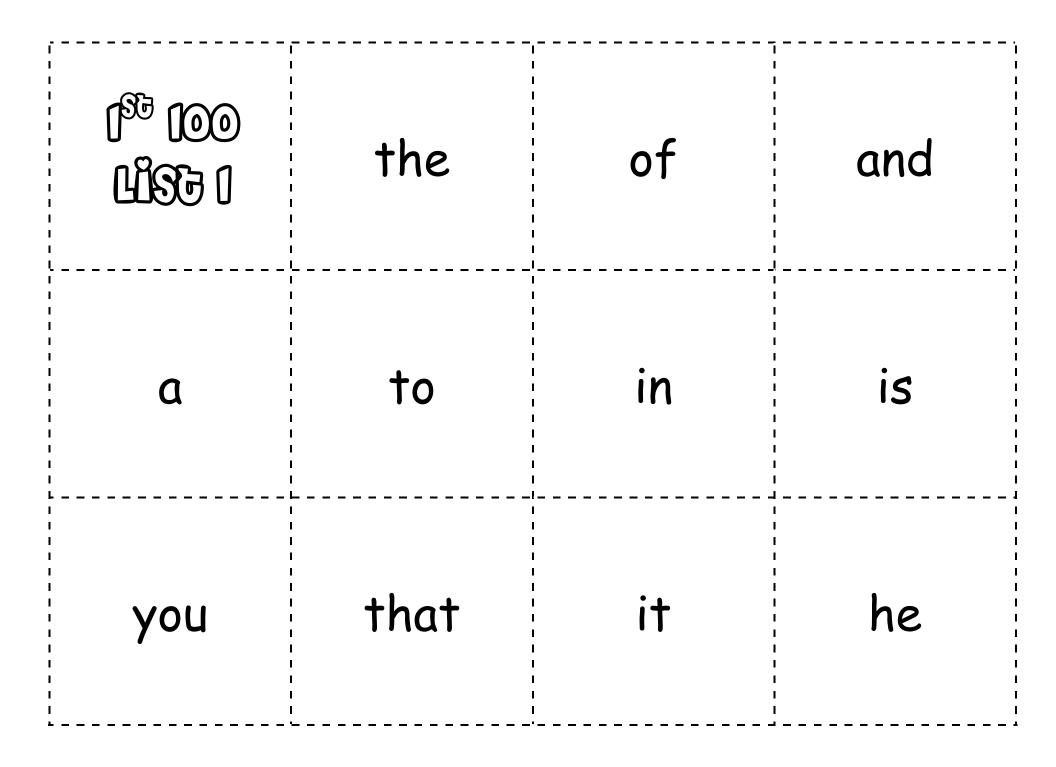
one

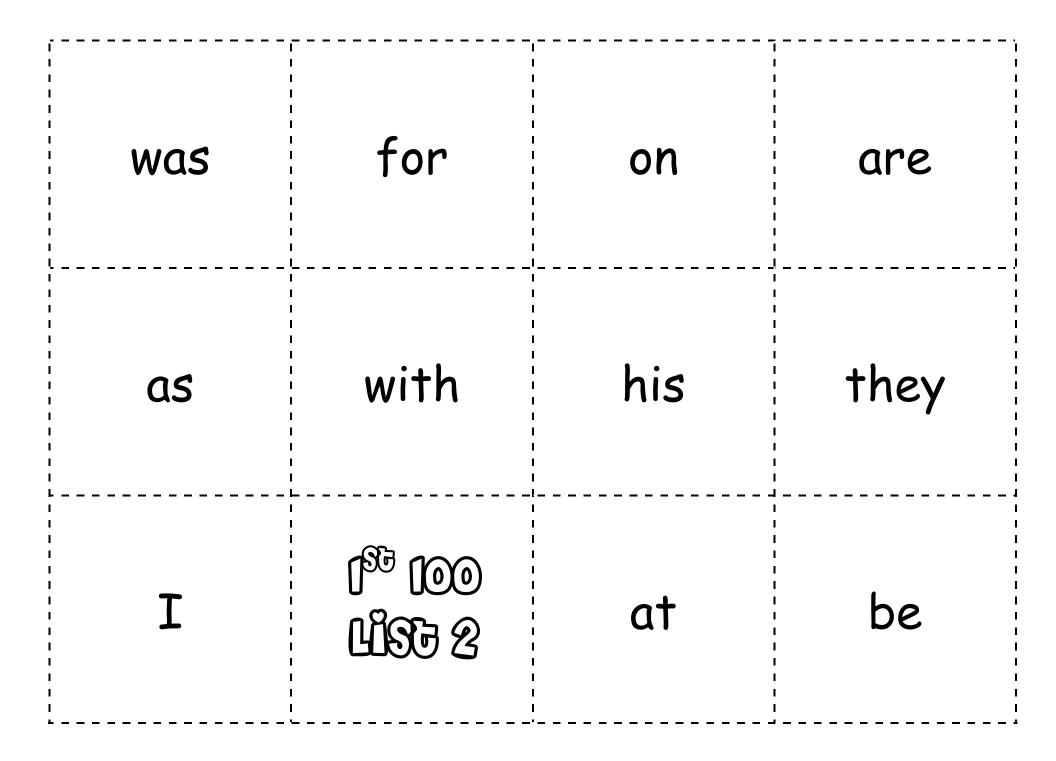
Materials: 2 playing pieces, cards, die

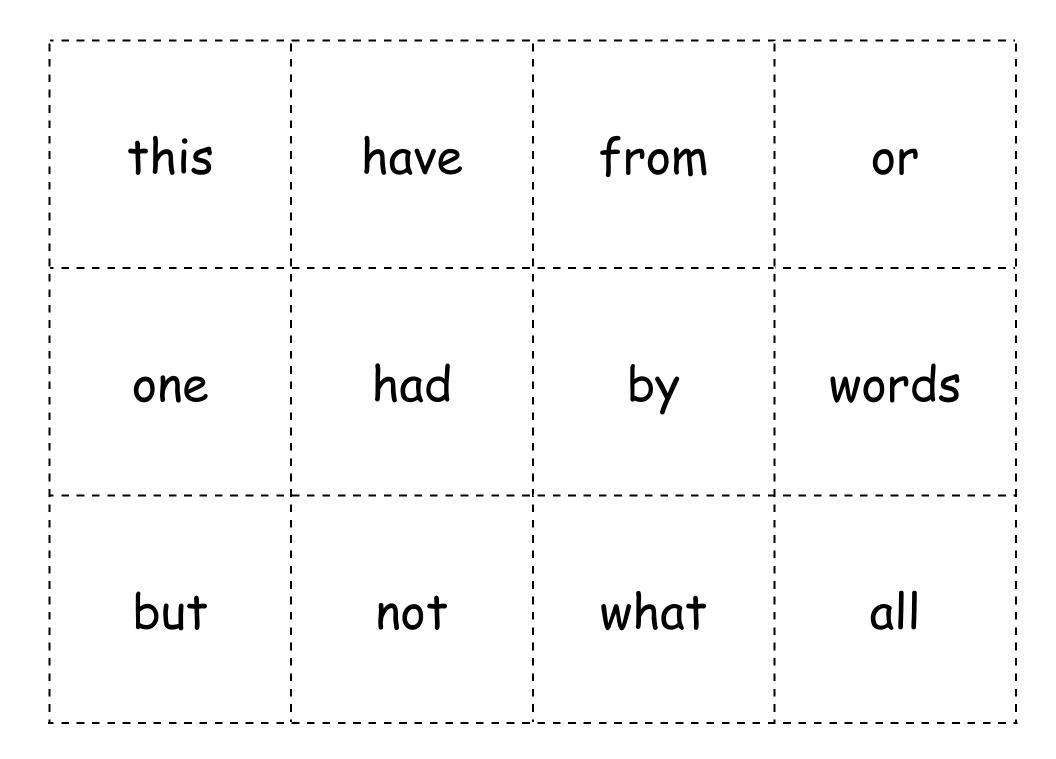
Directions: Player 1 picks a card and reads it quickly, before Player 2 can say, "One Mississippi." If Player 1 is correct, he rolls the die and moves his playing piece. If the player says the wrong word or is too slow, he does not move his piece. The winner is the first player to get to the end. A NOFE EPOUP THE FOIIOWINE CEPES ...

I made the following cards to be used with Read for Speed but they also could be used as flashcards. Again, I color code mine when copying. That way I can easily differentiate, making sure the cards I put out for a group fit their ability level. I further indicated where you could break them by list within each 100. To help students struggling to pass a list, I only give them the cards from that list and tell them to return the cards to the bottom of the deck. That way they are reading the same 20 over and over again.

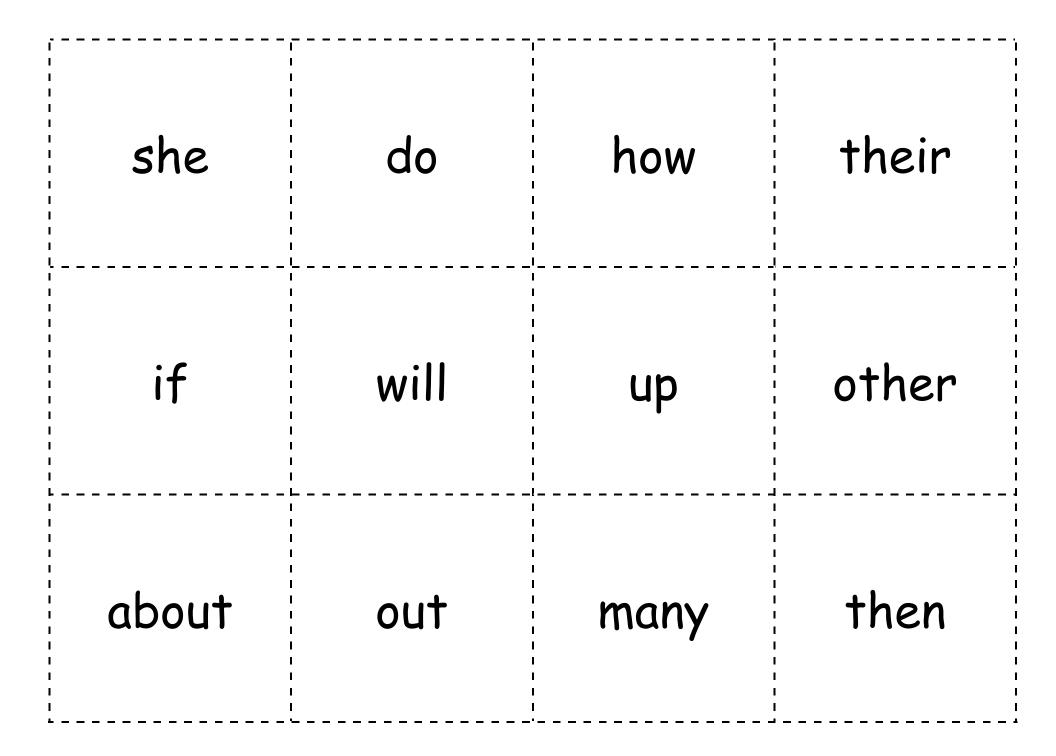
Alternate idea: Player 2 could read the word to player 1 who would have to spell it correctly. Good practice for both players.

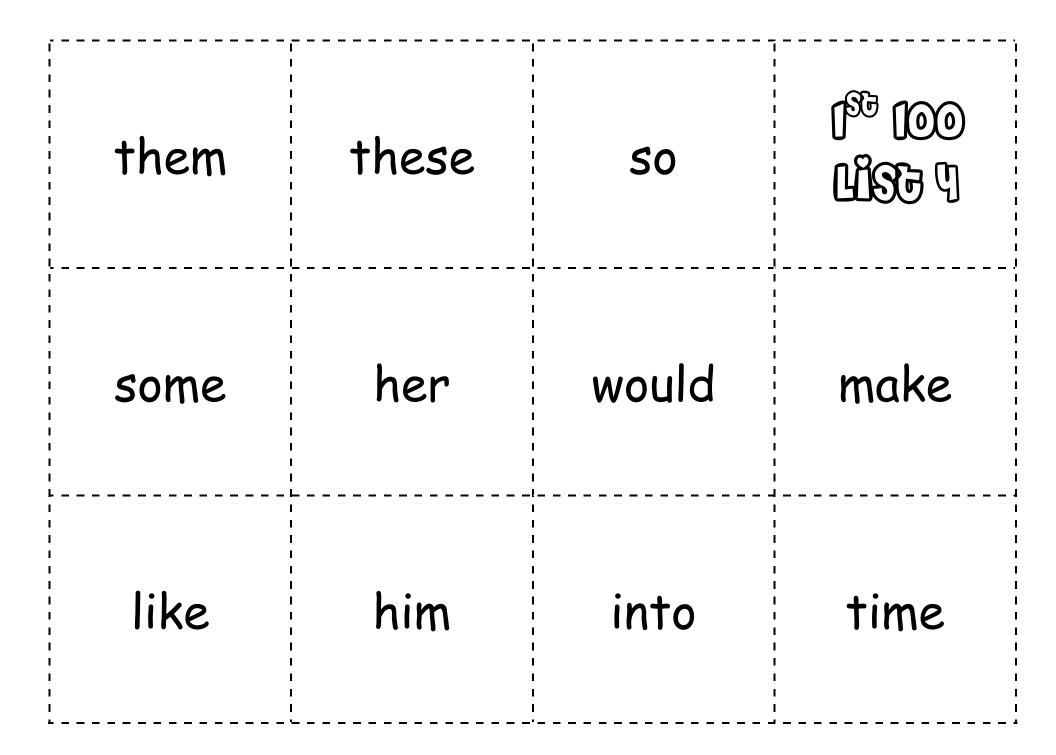


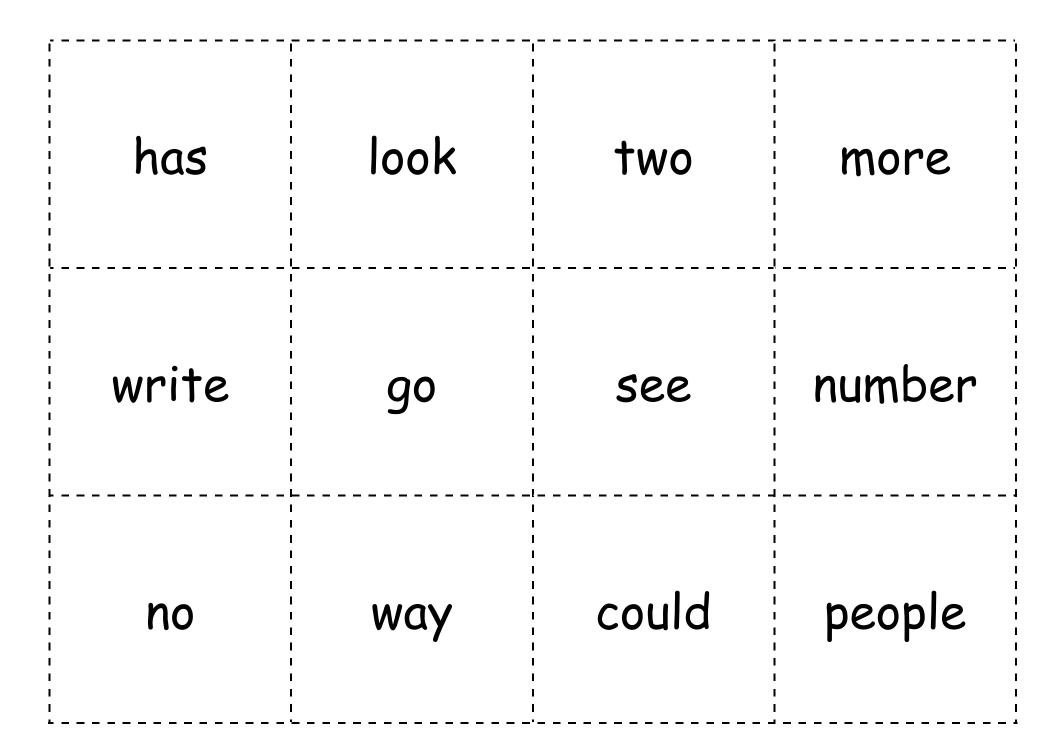


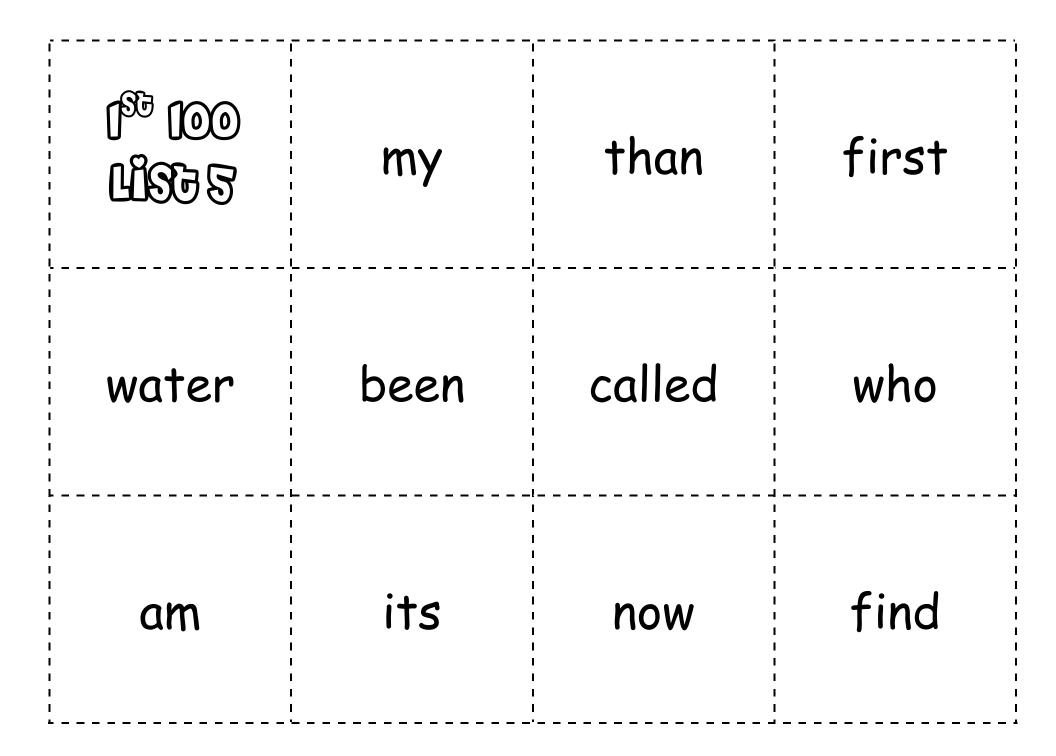


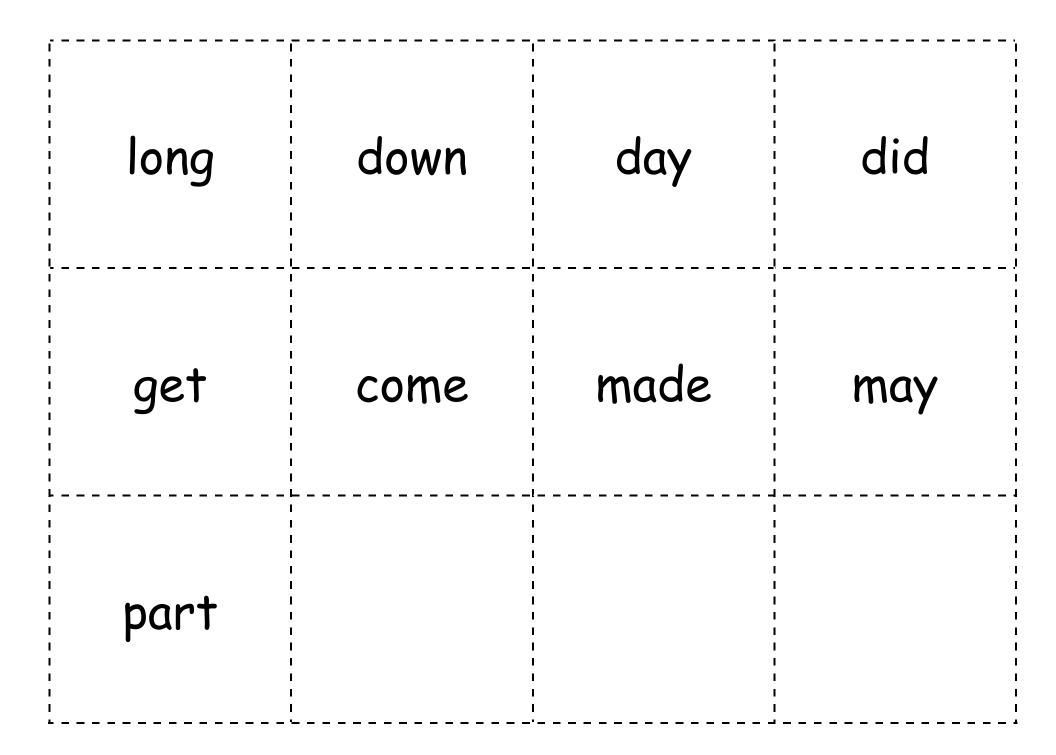
were	We	when	your
can	said	( <sup>SF</sup> 100 LISF 3	there
use	an	each	which





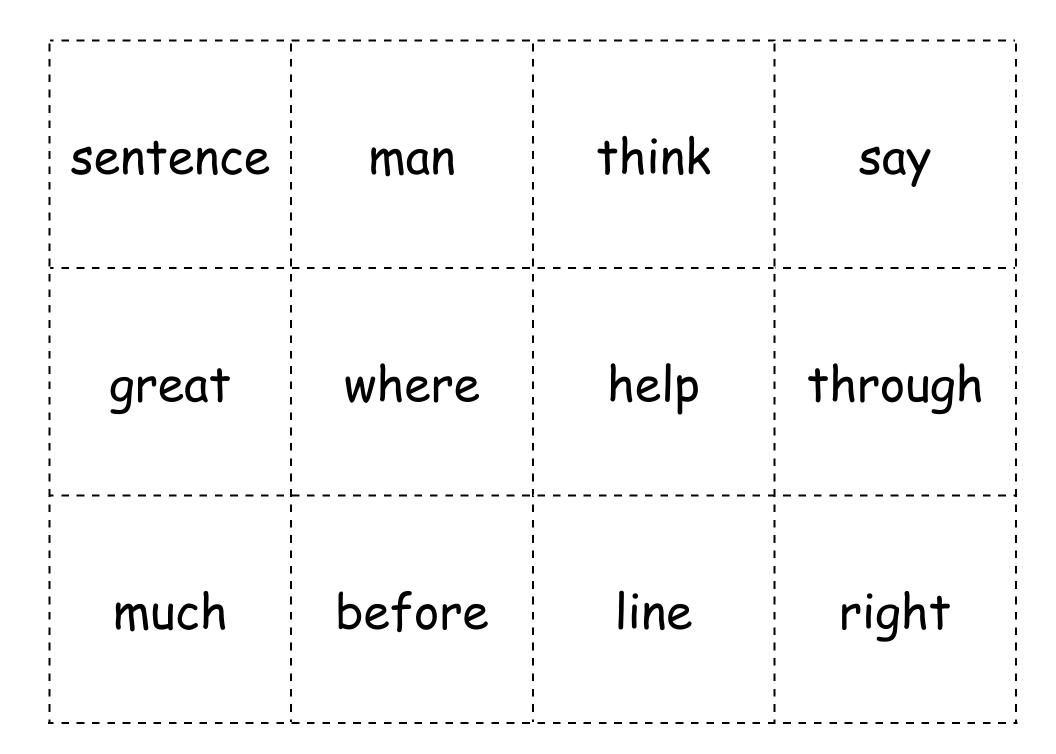




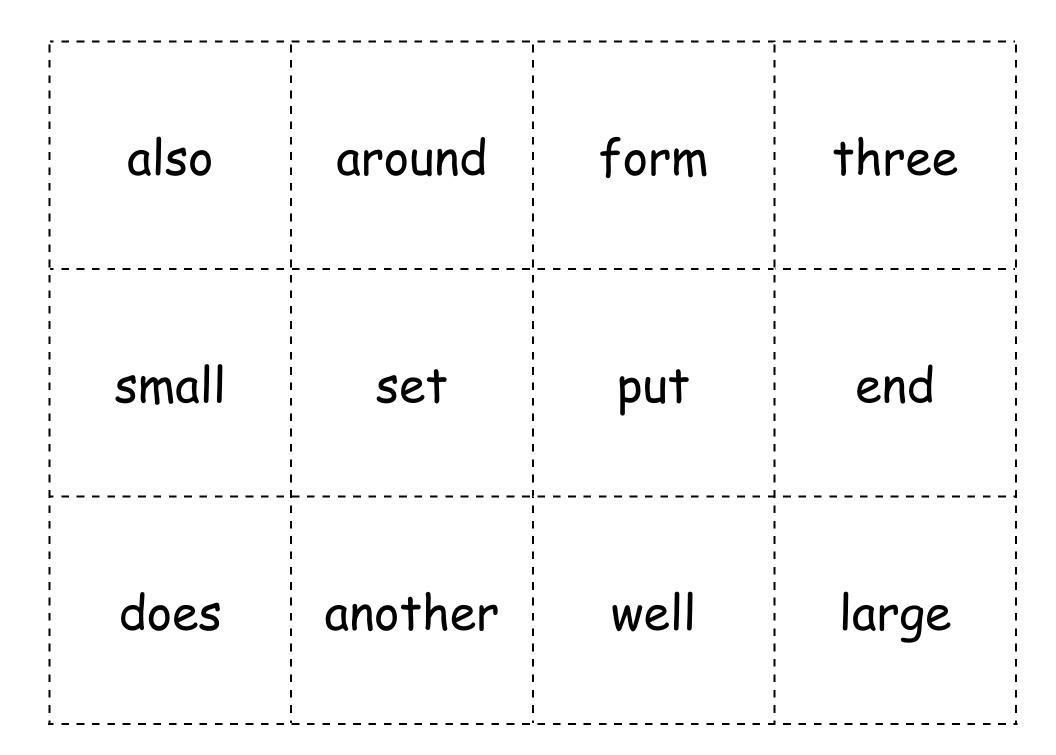


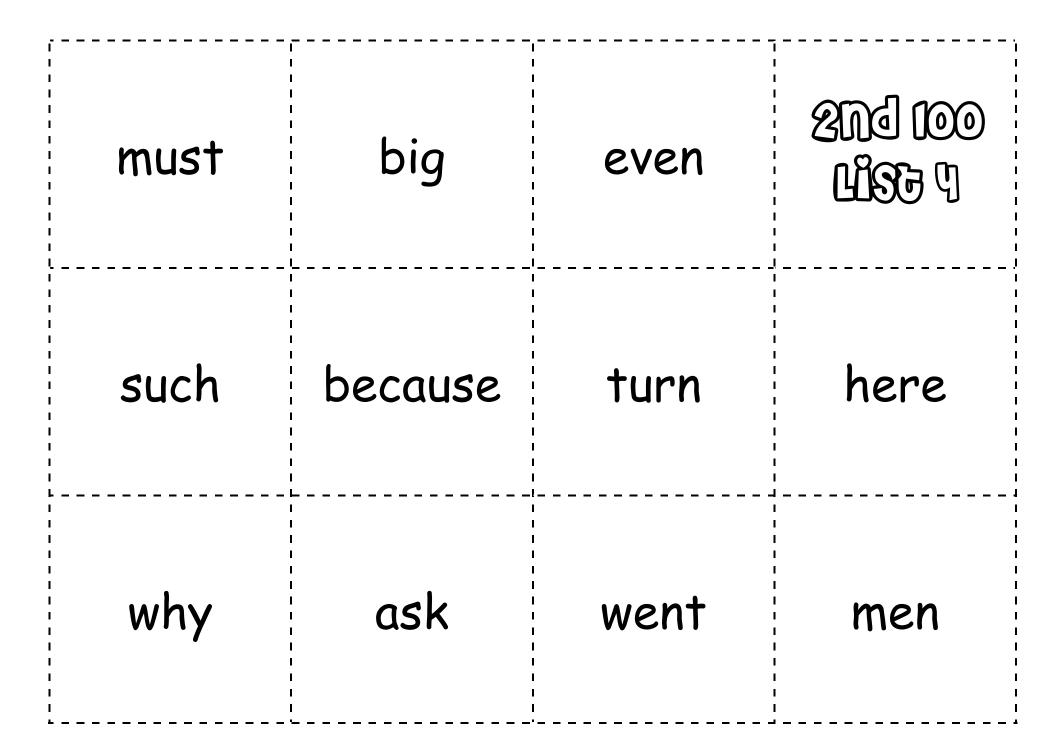


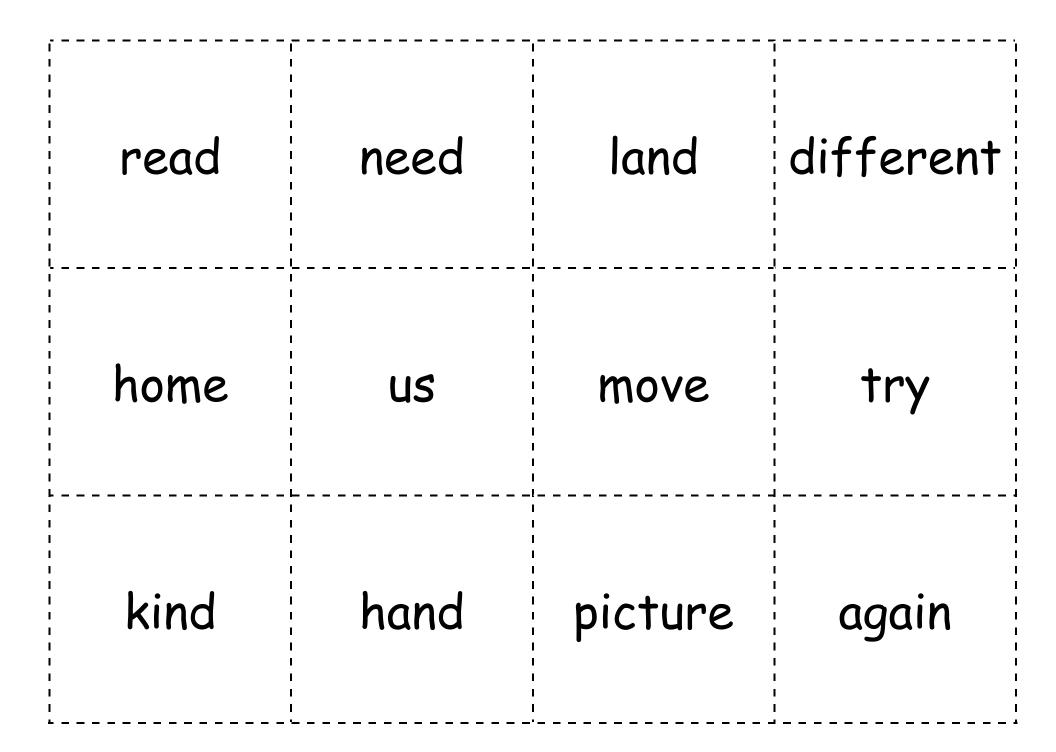


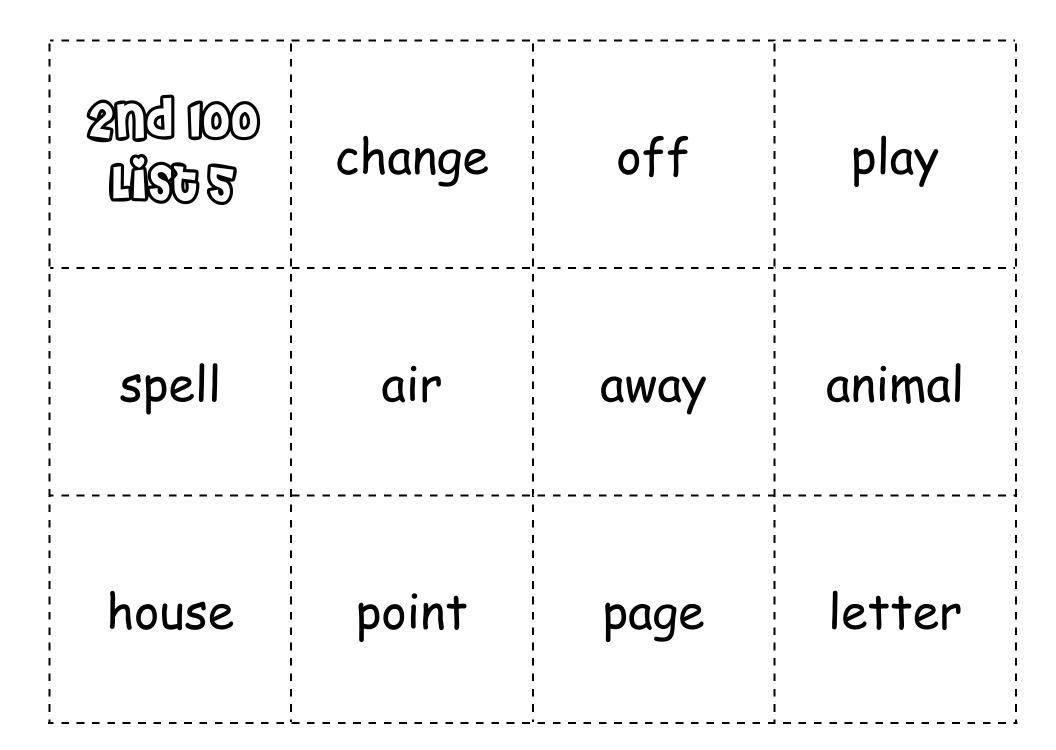



too	means	old	any
same	tell	2NI 100 LISF 3	boy
follow	came	want	show











3PJ 100 LIST 1	high	every	near
add	food	between	own
below	country	plant	last

school	father	keep	tree
never	start	city	earth
eyes	3PJ 100 LIST 2	light	thought

\_ \_

------

.

- -

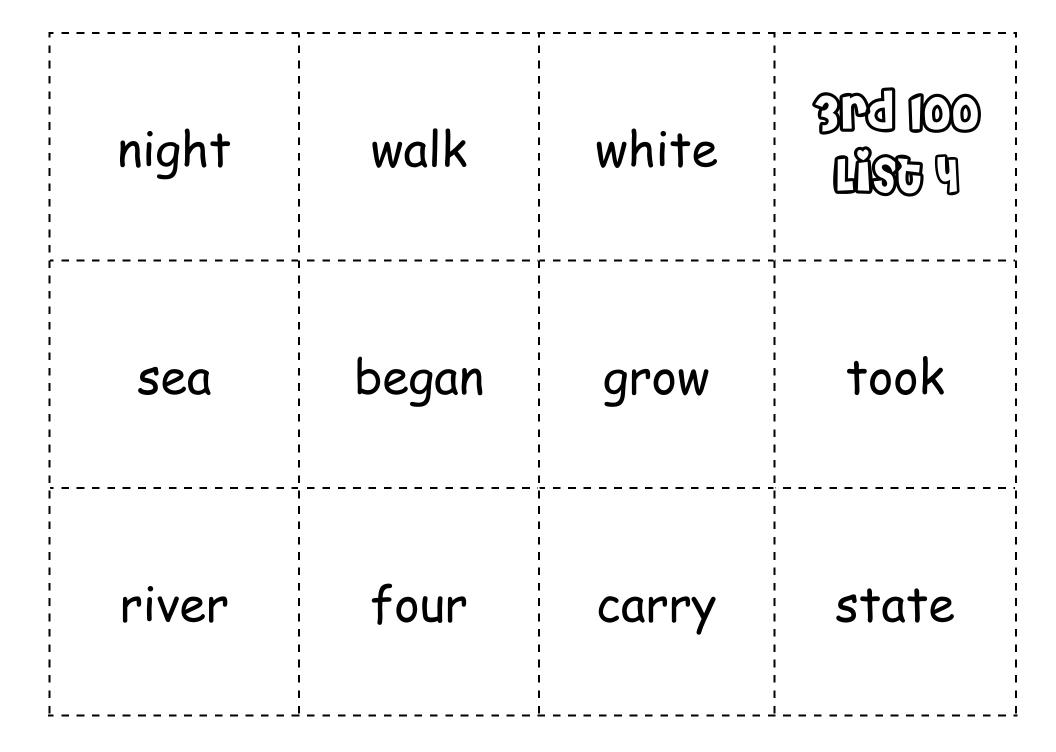
\_ \_



seem	next	hard	open
example	begin	ING 100 LIGF 3	life
always	those	both	paper

- 1

together	got	group	often
run	important	until	children
side	feet	car	mile



once	book	hear	stop
without	second	late	miss
idea	enough	eat	face

\_ \_

------

.

- -

III 100 LIST 5	watch	Indian	real
almost	let	above	girl
sometimes	mountains	cut	young

talk	soon	list	song
being	leave	family	it's
far			

900 (191) LIST I	body	music	color
stand	sun	questions	fish
area	mark	dog	horse

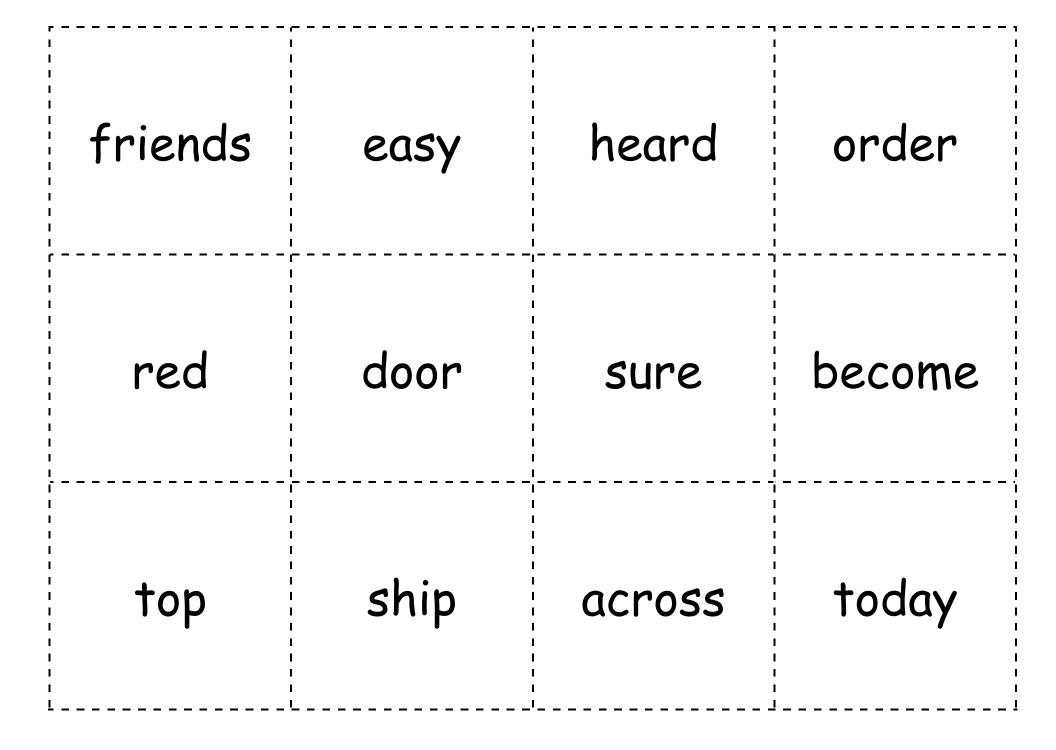
birds	problem	complete	room
knew	since	ever	piece
told	4EH 100 LISE 2	usually	didn't

\_ \_

------

.

- -

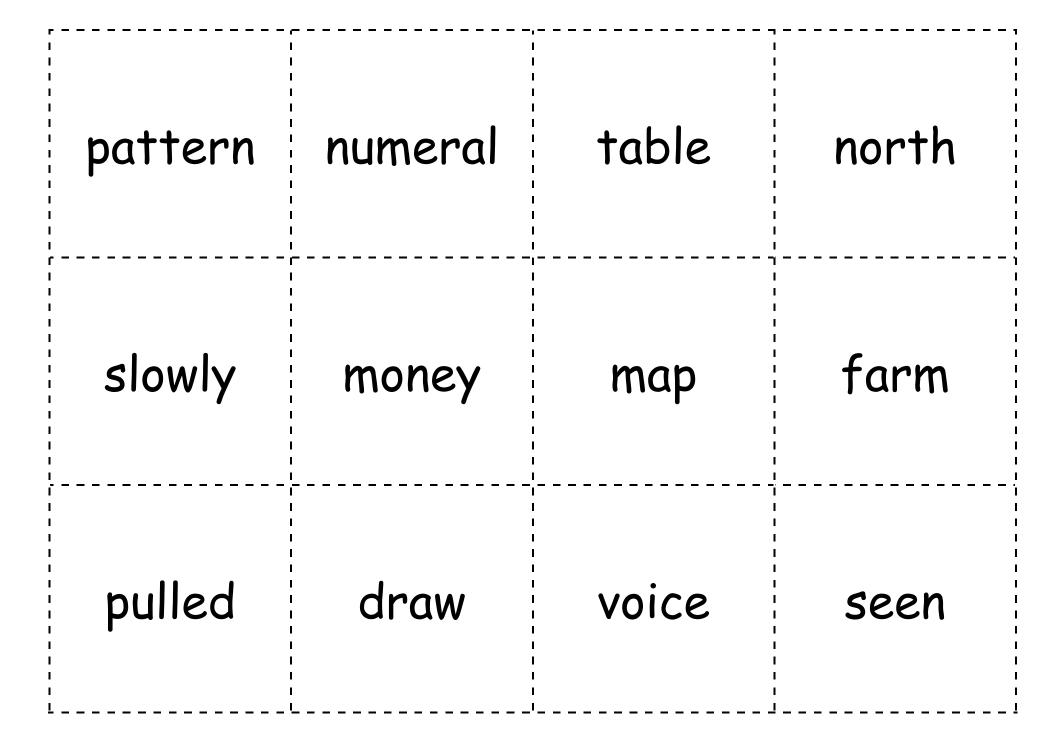


during	short	better	best
however	low	4H) 100 LIST 3	hours
black	products	happened	whole

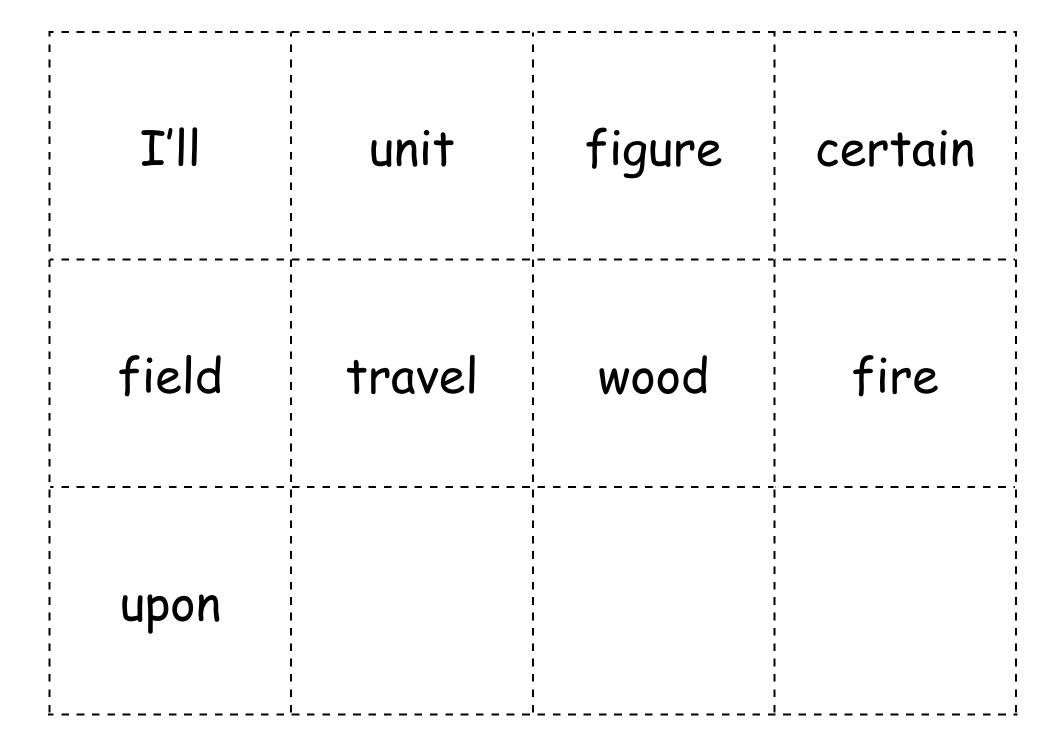
.....

measure	remember	early	waves
reached	listen	wind	rock
space	covered	fast	several

hold	himself	toward	9EH 100 LISE 9
five	step	morning	passed
vowel	true	hundred	against



(J <sup>eh</sup> 100)	cold	cried	plan
notice	south	sing	war
ground	fall	king	town



LISF 1 5FH 100	done	English	road
half	ten	fly	gave
box	finally	wait	correct

oh	quickly	person	become
shown	minutes	strong	verb
stars	TEH 100 LIST 2	front	feel

\_ \_ \_ \_

-----

fact	inches	street	decided
contain	course	surface	produce
building	ocean	class	note

.....

nothing	rest	carefully	scientists
inside	wheels	CIST 3 EFP 100	stay
green	known	island	week

.....

less	machine	base	ago
stood	plane	system	behind
ran	round	boat	game

.....

force	brought	understand	Fize d 2EP 100
warm	common	bring	explain
dry	though	language	shape

deep	thousands	yes	clear
equation	yet	government	filled
heat	full	hot	check

\_ \_ \_

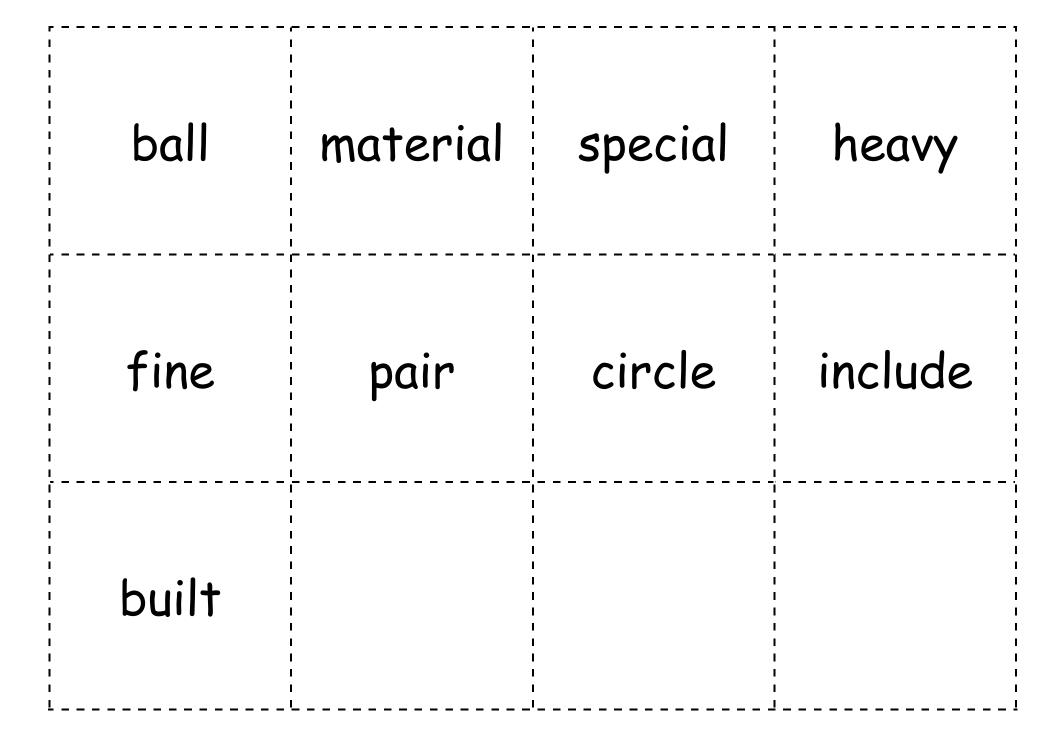
------

ъ

-

-

FISE 2 2EP 100	object	am	rule
among	noun	power	cannot
able	six	size	dark



EFH 100 LISF 1	can't	matter	square
suddenly	test	direction	center
farmers	ready	anything	divided

general	energy	subject	Europe
syllables	perhaps	bill	felt
moon	9Fh 100 LISF 2	region	return

-

believe	dance	members	picked
simple	cells	paint	mind
love	cause	rain	exercise

.....

eggs	train	blue	wish
drop	developed	9FH 100 LISF 3	window
difference	distance	heart	sit

.....

sum	summer	wall	forest
probably	legs	sat	main
winter	wide	written	length

reason	kept	interest	6FH 100 6FH 100
arms	brother	race	present
beautiful	store	job	edge

past	sign	record	finished
discovered	wild	happy	beside
gone	sky	glass	million

\_ \_ \_

------

ъ

-

-

CISE 2 CISE 7 OO	west	lay	weather
root	instruments	meet	third
months	paragraph	raised	represent

soft	whether	clothes	flowers
shall	teacher	held	describe
drive			

## Thenky your

Thank you so much for your purchase! I appreciate your business and will be happy to respond to any questions, concerns, or comments you have regarding this activity. Contact me at <u>Jenn@finallyinfirst.com</u>.

For free teaching ideas and printables, visit my blog at finally infirst.blogspot.com/

You can also follow me on Facebook at <u>facebook.com/FinallyinFirst</u>

Or Twitter @finallyinfirst



All rights reserved by the author. Permission to copy for <u>one</u> classroom use only. Electronic distribution limited to <u>one</u> classroom use only.

> Design elements by Meghan Mullens Fonts from http://www.kevinandamanda.com